
## .CHARLOTTE MECKLENBURG. OPPORTUNITY TASK FORCE



# A Tale of Two Communities



TASK FORCE

#### **The Equality of Opportunity Project**

**Q:** What are the chances for a child succeeding, independently of family status and where she grows up?



THE EQUALITY OF OPPORTUNITY PROJECT Rai Chetty, Nathaniel Hendren, Patrick Kline, Emmanuel Saez, Nicholas Turner



Raj Chetty, Harvard University Nathaniel Hendren, Harvard University Patrick Kline, University of California Berkeley Emmanuel Saez, University of California Berkeley

**A:** 

#### Not good

Especially in the American Southeast Especially in Charlotte, NC

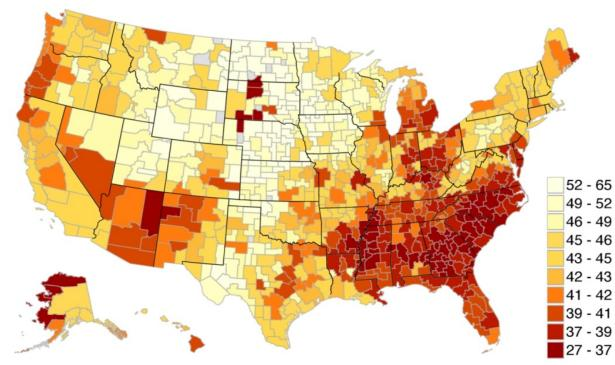


Evan McGlinn for The New York Times

## Charlotte 50<sup>th</sup> Out 50 Cities

#### The Geography of Intergenerational Mobility in the United States

Average Child Percentile Rank for Parents at 25th Percentile



#### **Top 5 Cities**

San Jose (10.8%) San Francisco Washington DC Seattle Salt Lake City

#### **Bottom 5 Cities**

Indianapolis Dayton Atlanta Milwaukee Charlotte (4.4%)

and of
Land of opportunity? Not by a long shot
NOL by a long charty?
Charlotte is nation's worst big
The Sout of powerby
Armed at the nation
try in anything, it should not
Berkeley have produced and Cal
and 97th annong the 50 higgers to Charlotte Studies 1000 SMLN - Sumbolis
funity at a shown as the last a start or und hun a staptop
that tabel dependence come and the
Charlotte and mive. In family schook: social segrega-
the opportunity cities that lended to star and
parents but not as they ple and along the state along
Harding in the bottom are horn better the bottom
reaching at 4.4 percent of the nave project is week of an affinition of an
double to at moving to the there will the children at an impor-
San Franciscus Jose, Boston Salar Sanch broadcast broadc
of powerty base dids are then the one them them them the base the base of the
tanked on the report shows of a per-
percentile and both to parente and move-
tive of its kind may be the most at children children the
dudings in millions of earnings compiled citias to recent phenome robect LIFT is a
Kids the comes 30 years later "Web
Kids who grow up in Charlotte due fund, have isso charcost and an owner to be an an and an an and an an and an an an and an
available available available through the have 100 were at the second through through the second through through through the second through through through through the second through t
litical stripes. No one is muse of one's po- tain interview. No one is muse of one's po-
nity sport he idea of equal - is a provide are no easy fixes have
The and the Carolinas if a charlotte social income peight
tors that they say are correlated with in-

1





## **A Tale of Two Communities**

I see a place where I will always struggle, and so will my children, even if we work hard. Charlotte-Mecklenburg IS NOT an opportunity community.

I see a place where I can get ahead and build a future for my family if we work hard.

Charlotte-Mecklenburg IS an opportunity community.

> .CHARLOTTE MECKLENBURG. OPPORTUNITY TASK FORCE

# What We Have Learned So Far...



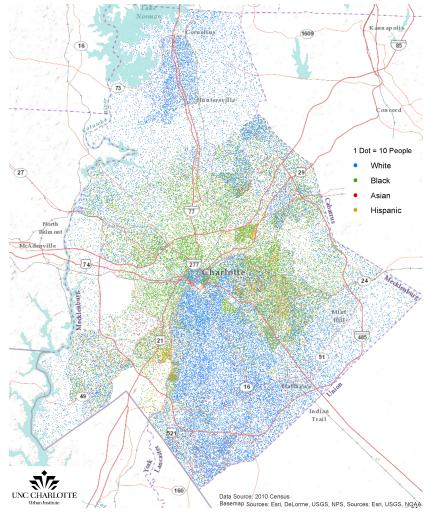
TASK FORCE

# $\begin{array}{c} \textbf{5 Opportunity Predictors} \\ \textbf{5 F F S} \\ \textbf{5 F S} \\ \textbf{5$





## We Are Segregated by race and ethnicity

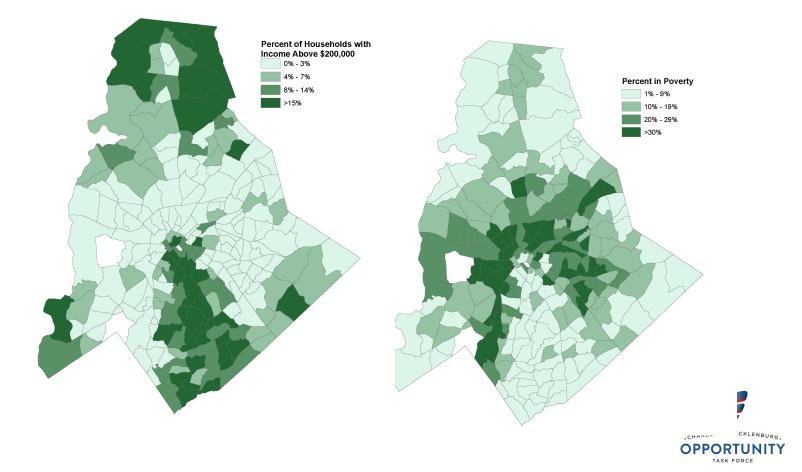






# We Are Segregated by income

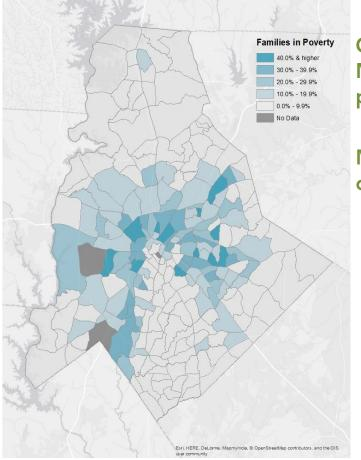
We are 9<sup>th</sup> of large metros in segregation of the wealthy, college-educated, and working class



Data source: U.S. Census Bureau, 2013 American Community Survey



# We Are Segregated by income



One in five children in Mecklenburg County lives in poverty (~50,000 kids)

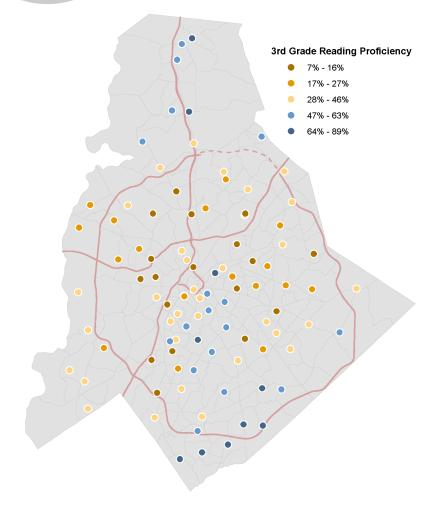
Majority of kids in poverty are children of color:

- **35.7% of all** Hispanic children
- 30.7% of all Black children
- 19.7% of all Asian children
- 4.7% of all White children





## We Are Segregated by educational achievement



**47%** of CMS 3rd graders were proficient on end of grade reading tests

For economically disadvantaged students, **29%** were proficient

Segregation and achievement are closely linked together

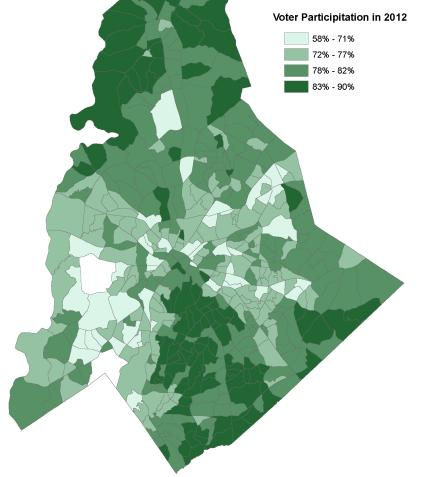
- 1 in 3 schools are segregated by poverty
- 1 in 2 schools are segregated by race
- 1 in 5 schools are hyper-segregated by race
- 1 in 6 schools are imbalanced white



Data source: North Carolina Department of Instruction, 2012-13



## We Are Segregated by levels of social capital



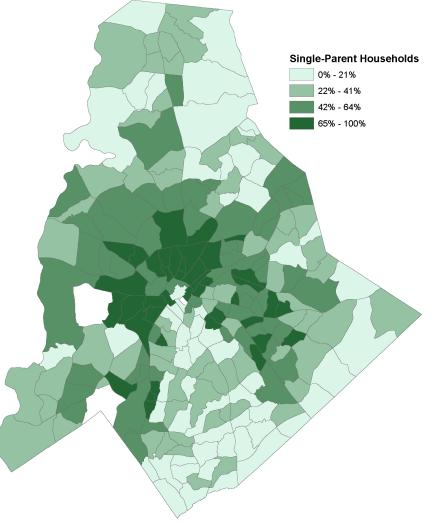
Voter turnout is a key indicator of the level of social capital in a community. The lighter areas are areas of lower turnout in the West and East; the darker areas in the North and South reflect higher turnout.



Data source: North Carolina Board of Elections



# We Are Segregated by family structure



**47,000** single-parent households in Mecklenburg.

**38%** of households with children are single-parent, up from 31% in 2000.

One-third of all single moms in Mecklenburg County (12,163) are living in poverty



## The Big Picture (so far)

1. There are no easy fixes; we need to be in it for long haul

2. Opportunity supports must start early in a child's life

3. Three types of capital are needed Human Capital Social Capital Financial Capital

4. A focus on single parent families is critical







.CHARLOTTE MECKLENBURG.



#### **A Diverse Task Force**





#### FOUNDATION FOR THE CAROLINAS



# + the community



Knight Foundation

John M Belk

Z. Smith Reynolds FOUNDATION



## **Knowledge and Data Experts**

#### Key research sources

**UNC Charlotte** 

**Pew Charitable Trust Upward Mobility Project** 

**Brookings Institute** 

Aspen Institute

**American Enterprise Institute** 

**Crittendon Women's Union (Boston)** 

Social Mobility and Child Poverty Commission (Britain)

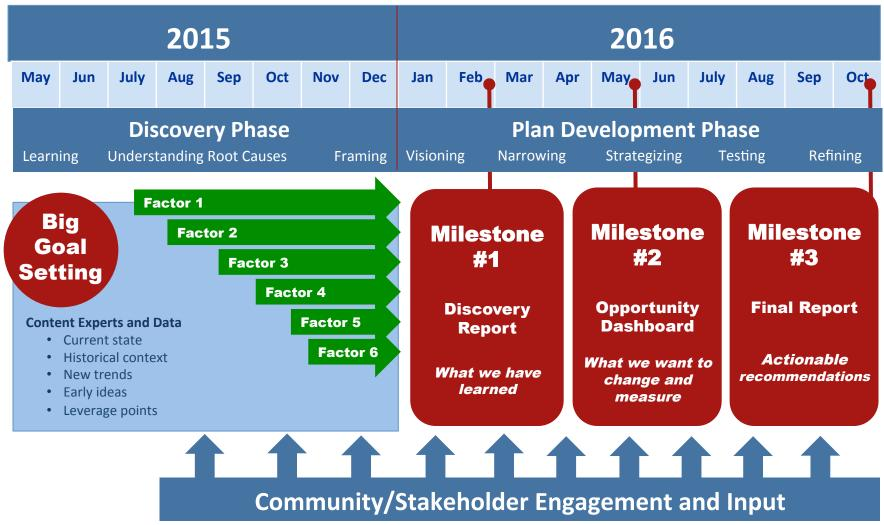
#### **Experts and Topics We Have Learned About**

Richard Reeves, Brookings Institute (economic mobility) Denise Watts, Project LIFT (education) James Ferguson, Attorney (community segregation) Dr. Amy Hawn Nelson, UNC Charlotte (school segregation) Dr. Betty Rintoul (early child development) Janet Singerman, Child Care Resources (child care access) Ann Clark, Charlotte-Mecklenburg Schools (CMS) Rosalyn Allison-Jacobs, consultant (reading proficiency) Dr. Robert Putnam, Our Kids author (social capital)









#### www.opportunitycharmeck.org

## **A Layered Approach**

#### What are the attributes of individuals that the Task Force hopes to impact?

- Hopes/Aspirations
- Skills/Preparedness
- Connectedness/Social Capital
- Resilience/Grit

#### What in our community network of resources/ programs/support most creates or constrains opportunity?

- Neighborhood Characteristics
- Education Programs
- Life-Skills Programs
- Criminal Justice Programs
- Workforce Development Programs
- Faith Community
- Business Community

•Individual

Family

#### Community

Systems/Structures

What about families most creates or constrains opportunity?

- Family Structure
- Family Traditions/Values
- Family Planning
- Family Income
- Parenting Skills/Resources

What are systemic or underlying forces and structures that most create or constrain opportunity?

- Housing
- Education
- Criminal Justice
- Segregation
- Cultural Values/Norms
- Explicit/Implicit Bias
- Exclusion/Inclusion
- Hiring Practices
- Income Inequality/Wages



# **Engaging the Community**



.CHARLOTTE MECKLENBURG.



#### YOU CHOOSE HOW to get involved!









# **3 Things You Can Do Right Now**

- 1. SIGN UP on the website at <u>www.opportunitycharmeck.org</u>
- 2. FOLLOW the Opportunity Task Force on Facebook and Twitter
- 3. SHARE what you've learned today



# **Thank You**

## .CHARLOTTE MECKLENBURG. OPPORTUNITY TASK FORCE

